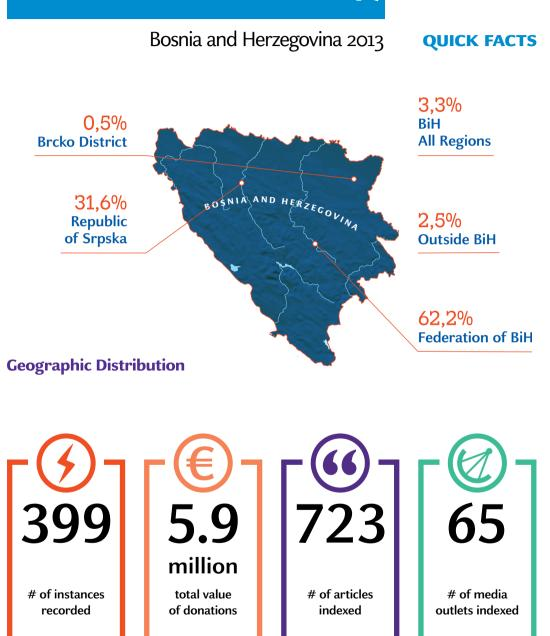
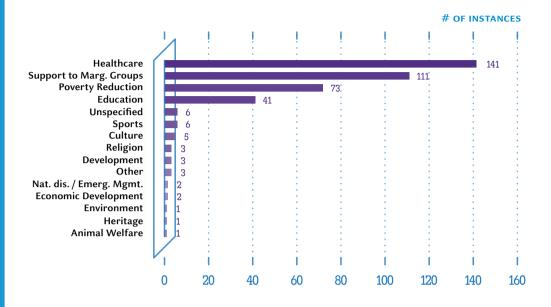
# **Annual Report**

# on the State of Philanthropy

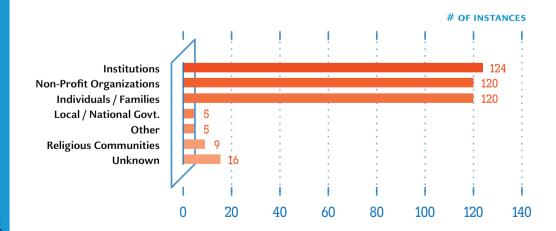


During 2013, Catalyst tracked media reports on domestic individual, corporate and diaspora philanthropy in Bosnia and Herzegovina. This brochure provides key statistics on the findings of this research.

## **Purpose of Giving**



## **Type of Beneficiary Institutions**



## **Top 3 Final Beneficiary Groups**

# 24.6%

18.8%

12%

CHILDREN AND ADULTS WITH HEALTH ISSUES

ECONOMICALLY VULNERABLE PERSONS

POPULATIONS OF SPECIFIC COMMUNITIES

# **Final Beneficiary Groups**

#### PERCENTAGE OF INSTANCES

0 - 2%

2-5%

**Religious Communities** Talented Children and

**General Population** 

Mothers and Newborns Populations of Other Countries **Mixed Beneficiary** Groups

### 5 - 10%

Children and Youth Without Parental Care Children and Youth

10 - 20%

Economically Vulnerable Persons Populations of Specific Communities Children and Youth

with Developmental Disabilities

20+%

Children and Adults with Health Issues

**Refugees** and Internally Displaced Persons Elderly

Youth

Women and Children Survivors of Domestic

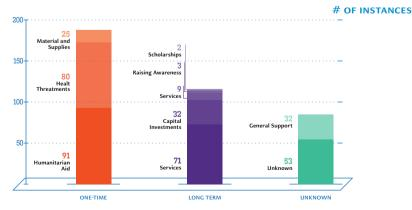
Violence Children and Youth at Risk Persons with Mental Health Issues Animals

Unknown

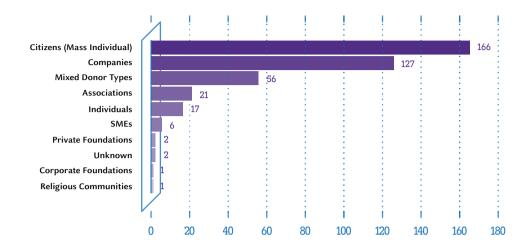
Other

#### FINAL BENEFICIARY GROUPS

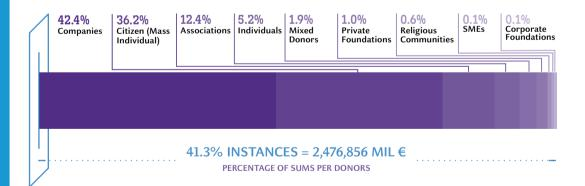
## **Use of Donations**



## **Type of Donor, by # of Instances**



## Value of Donations, by Donor Type (%)



Given that the value of the donation was reported in only 41.3% of the instances, estimation about the total amount donated is made by extrapolation based on the known data. For more information, please find the full report at www.catalystbalkans.org Financial Support from



Data Powered By

